

### About the pagination of this eBook

Due to the unique page numbering scheme of this book, the electronic pagination of the eBook does not match the pagination of the printed version. To navigate the text, please use the electronic Table of Contents that appears alongside the eBook or the Search function.

For citation purposes, use the page numbers that appear in the text.





In this book, you will:

learn new words.

answer interesting questions all about your world.think about all the things that make you who you are.find fun activities at the back of the book.



### **A**UTHOR

Pamela Dell

### EARLY CHILDHOOD CONSULTANT

Penny Dell, M.A., Senior Consultant, Colorado Department of Education

### **E**DITORS

Kathryn Harper, U.K. Editorial Consultant Mark Domke, Biology Editor

### **DESIGN AND MEDIA SPECIALISTS**

Nancy Donohue Canfield, Design Director Megan E. Williams, Design Johanna Boccardo, Illustrations Carrie Hartman, Illustrations Rick Incrocci, Illustrations Jerry A. Kraus, Illustrations Repro India Ltd, Illustrations Joseph Taylor, Illustrations Kezia Terracciano, Illustrations

### **COPY EDITORS**

Larry Kowalski Dennis Skord

#### ART DEPARTMENT

Kathy Nakamura David Alexovich

### MEDIA ASSET MANAGEMENT

Jeannine Deubel Kurt Heintz

#### Composition Technology

Steven N. Kapusta Carol Gaines

#### PRODUCTION CONTROL

Marilyn L. Barton

### MANUFACTURING

Dennis Flaherty Kim Gerber

#### INTERNATIONAL BUSINESS

Leah Mansoor Isabella Saccà

### ENCYCLOPÆDIA BRITANNICA, INC.

Jacob E. Safra, Chairman of the Board

Jorge Aguilar-Cauz, President

Michael Ross,

Senior Vice President, Corporate Development

Dale H. Hoiberg,
Senior Vice President and Editor

Marsha Mackenzie,

Managing Editor and Director of Production

Illustrations by Kezia Terracciano.

Page 14: Photos: Corbis. Page 15: Photos: Corbis; (top) Tom Stewart; (right) Paul A. Souders; (bottom left) LWA–Dann Tardif.

© 2005, 2008 by Encyclopædia Britannica, Inc.

International Standard Book Number: 978-1-59339-823-1 (set) International Standard Book Number: 978-1-59339-824-8 (volume 1)


No part of this work may be reproduced or utilized in any form or by any means, electronic or mechanical, including photocopying, recording, or by any information storage and retrieval system, without permission in writing from the publisher.

Britannica Discovery Library: Volume 1: Me 2005, 2008

Britannica.com may be accessed on the Internet at http://www.britannica.com.

Encyclopædia Britannica, Britannica, and the Thistle logo are registered trademarks of Encyclopædia Britannica, Inc.

### Welcome to the Britannica Discovery Library



Each of the twelve volumes in the *Britannica Discovery Library* is designed to encourage children to learn about a key aspect of their world while having fun at the same time. The *Britannica Discovery Library* is a resource to be used over several years, as children progress from being read to by others to reading independently.

Each *Britannica Discovery Library* volume includes several valuable extras beyond the fully illustrated text:



"Question boxes" scattered throughout each volume provide an important interactive component that engages children in making observations, thinking about themselves, and, in many cases, using creative imagination within the context of a particular topic.




**A Glossary,** which gives both the pronunciation and definition of difficult or unfamiliar words, is provided at the back of each volume.



THE WORLD


AROUND US

An Activities page at the back of each of the first eleven volumes offers fun activities related to the book's topic. Each activity is meant to increase children's skills and understanding of the world at the same time. The twelfth volume is composed entirely of fun activities, puzzles, riddles, and more.




**A Parent/Teacher page** in each volume provides tips on how to work with the given activities as well as offering a wealth of information on child

development and ways to enhance children's learning—and capacity to learn. An early childhood education specialist guided the development of all these pages as well as the activities throughout the set.



Finally, an important aim of the *Britannica Discovery Library* is to give the adult a chance to share a rewarding experience with children as they grow and learn!









2



When I was first born I was very small. I couldn't really do much at all.

I cried when I wanted something to eat and laughed when someone tickled my feet.

I cannot remember my very first days, but I got attention in so many ways.



And as the months passed I grew and grew. I learned many things, as all babies do.

I learned to sit and I learned to stand. And I finally walked, holding someone's hand.






Now I can talk and walk on my own. And everyone says, "Oh, look how you've grown!"



There are lots of things I can do by myself, like tie my shoes and reach a high shelf.




I can pick out the clothes that I want to wear. I can dress myself and comb my hair.

I can talk to my friends and my family too. I can tell them exactly what I want to do.



# Being me begins with my name.

We all have a first name and a last name.



Most people have a middle name too. Some have lots of middle names!

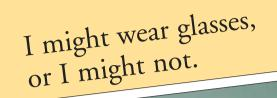
Do you have any middle names? What are they?



Sometimes people are called by names that are not their real names. These names are **nicknames**. Joey might be called J. Lucinda might be called Lulu. Someone with red hair might be called Red. These are all nicknames.

Do you have a nickname?
What is the nickname of someone else you know?

# What I look like is another part of what makes me ME.








What color hair do you have? Is it curly, wavy, or straight hair?

Maybe I have a great smile.



My hair may be curly



or straight, light or dark.



I might have a whole face full of freckles!



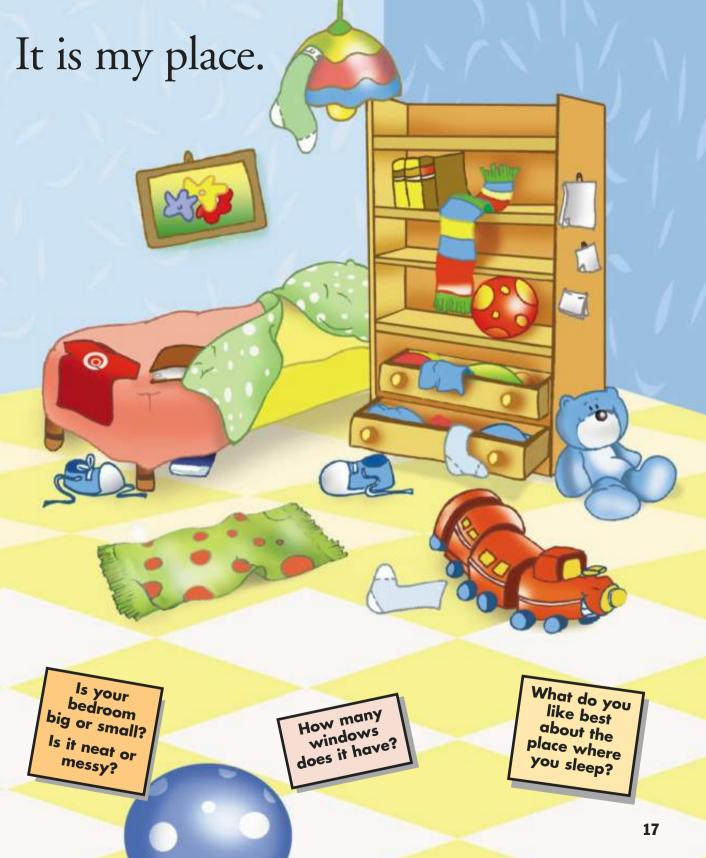


I might be short or tall.

## My bedroom tells a lot about me too.

Your bedroom might be small or large. Maybe it is very colorful. It might be a room that looks very neat. Or maybe it is full of stuff all over the place!






Some people sleep in a bedroom all by themselves. Some have a room just for two...or three.



Sometimes lots of brothers or sisters share the same room. In some families, everyone sleeps together in one place.




All the fun things I like to do are part of me too. running in the park riding a bicycle or a tricycle playing in the leaves reading a good book drawing and painting What kinds of things do you like to do best?

Tering mew learning new also about learning new

We learn about things all around us by...



things.



and by

23

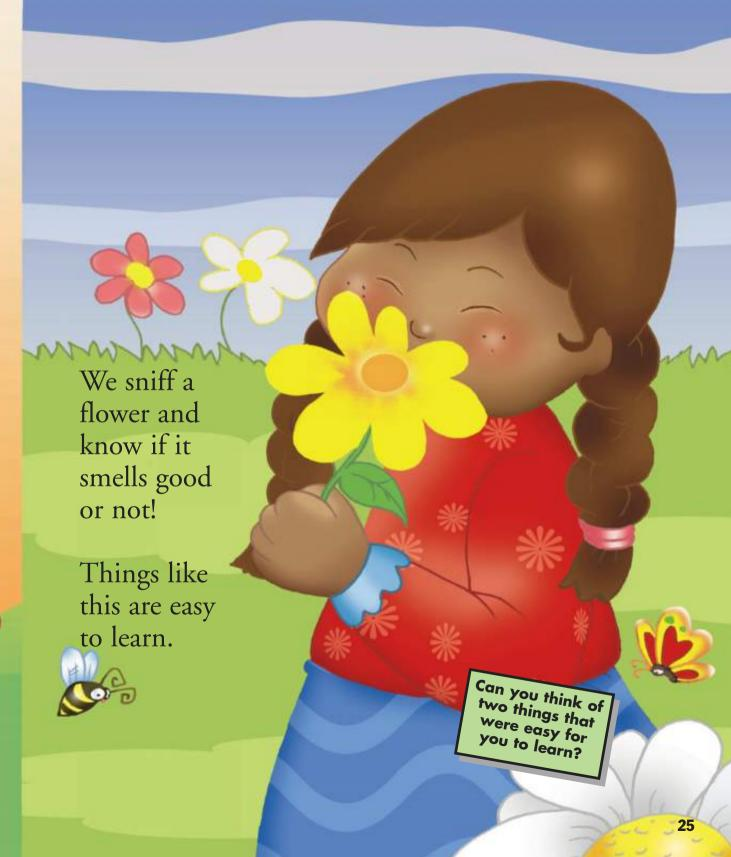
# Some things are easy to learn.

Every day we learn new words. We learn the names of things, like animals and foods. We learn about things we like and don't like.



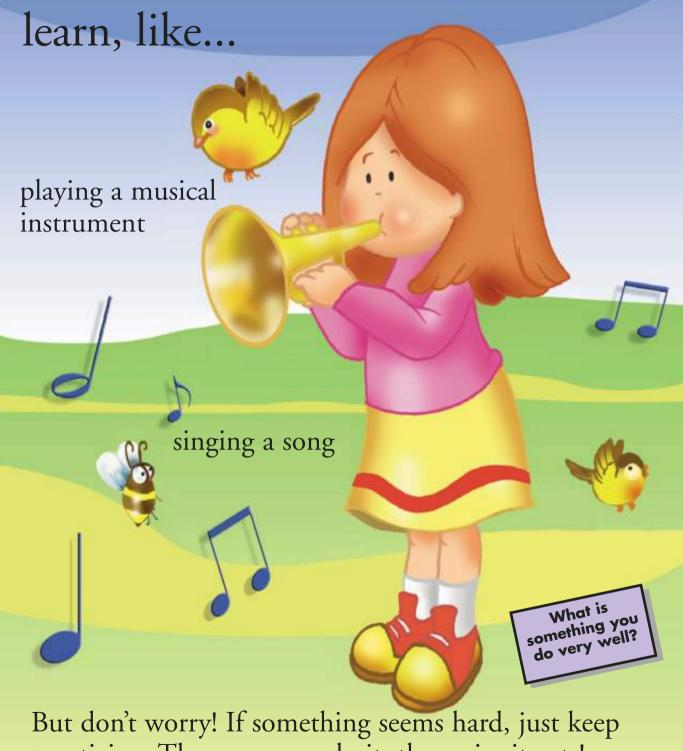
Our eyes tell us strawberries are red. Our sense of taste tells us if we like them or not! What is a taste you really like?

What is something you don't like the taste of?






2+1=3 adding numbers together reading and writing Dogs and cats are fun! jumping rope What is something you are learning right now that seems a little bit hard?




But don't worry! If something seems hard, just keep practicing. The more you do it, the easier it gets! Soon you will be doing it very well!

## There is another important

It is all the things I think about and hope to do, my **daydreams** and wishes. And all the things that make me wonder, like...






Or, what will I do when school is out for vacation?

If I take a trip, where would I like to go?

What are some of your wishes?

And what will I be when I grow up?




Dreams come in all kinds of colors too! In a dream, a brightly striped bird might drop you into a fat, pink nest.



You might ride bareback on a purple horse. You might float in a red and white canoe with a green teddy bear. What was the best dream you ever remember having? 33 Sometimes a dream might be a little bit scary. But then you wake up and find yourself safe.





## Who am I?

I am somebody with a name and a place to live.

I have a bedroom and toys that I like.

I am learning lots of new things every day.
I like to have all kinds of fun.

I have wishes and dreams.





All these things together make me who I am. No one else is exactly like me.

I am just me.



## ME GLOSSARY

bareback (BEHR bak) without using a saddle





**canoe** (KUH noo) a narrow boat pointed at both ends and which is moved by using a paddle

**daydreams** (DAY dreemz) dreamy thoughts that take your mind away from what you are doing

**hammock** (HA muk) a long piece of cloth that is hung at both ends by ropes to be used as a bed



**nicknames** (NIK names) names added to or taking the place of real names and which are sometimes cute or funny

## Fun Ways to Learn about ME

### Who Are You?

How well do you and your friends know each other? Here is a fun way to find out! Each person playing draws about seven to ten different things—for example, things like a cat, a dog, chocolate pancakes, a bicycle, a carrot, and someone taking a bath—on a large piece of paper. Or, instead of drawing, you could cut out pictures from old magazines and paste them on the paper.

Put some things that you like very much on the paper. Also put on some things you don't like. If you don't want to draw or cut out pictures, gather some things that you like and don't like from around the house to use instead.

Taking turns, each person shows his or her things to the other players. These other players must now pick out all the things in your picture that you like. How many will they get right?

### **Self-Portrait Sculpture**

Making shapes out of clay is fun. It is even more fun to use clay to shape an image of yourself. To do this, use modeling clay from a craft store.

You might want to shape only your head, or you could make a model of your whole body. You might want to have a mirror or a picture of yourself handy, to look at while you are working on your model, or sculpture. When the clay has dried completely, you could add paint to color your eyes or your hair, but the plain color of the clay is good too. When you

get older, it will be fun to look back at one of your earliest self-portraits!

### Feelings—Words and Pictures

This is a good activity to do with your mom, dad, or another grown-up you are close to.

Think of all the different feelings you have, like happy, sad, tired, afraid, excited, angry, and loving, for example. Ask your parent or other grown-up friend to write down each feeling you think of on its own piece of paper. Then tell that person all the things that give you each feeling and have him or her write them down under the name of the feeling. Then draw a picture, use your photographs, or cut out pictures from magazines to put on each page. (For example, if your pet makes you feel happy, put a picture of it on your Happy page.) Staple the pages together to make a whole book!



38

### Helping Children Get the Most out of the ME Volume

By acknowledging and encouraging their efforts at self-expression and by listening nonjudgmentally to their feelings, adults play a critical role in building children's self-awareness and self-esteem. Similarly, try to notice and acknowledge the things that naturally interest them. Children are more eager to learn and learn much more when the content relates directly to them and their individual interests. The activities on the previous page will help your children discover their own likes and dislikes and understand more about themselves while they are engaged in creative play.

Who Are You? Tell the children that they are going to create a "picture" of themselves by showing things they like and don't like. Give them the choice of either drawing the objects, finding pictures in old magazines, or collecting some objects that show their likes and dislikes. By joining in the activity and making your own "likes and dislikes" picture, you can give children a chance to see what's expected of them while learning something about you too. Suggest or point out things that your children like and dislike, such as activities, foods, animals, and articles of clothing. When the projects are finished and the guessing part of the activity begins, you can add to the self-discovery by asking questions of the children, such as, "Why don't you like that food?" and "Why is that your favorite animal?" Even if you know which are which, wait to ask such questions until the children have revealed the things on their pictures they like and don't like.

**Self-Portrait Sculpture.** Children will have lots of fun while trying their hands at this tactile activity. Although this is an exercise in creating a "self-portrait," your child's imagination might result in a sculpture resembling just about anything! Let your watchwords be "anything goes" and let children know that there's no "right" or "wrong" way to portray themselves. You might gently guide younger children, or play a little guessing game with them, by asking questions about the sculpture, such as "where is your nose?" or "how many ears does your sculpture have?"

Feelings—Words and Pictures. This activity is valuable in getting a child to recognize and communicate his or her own feelings. When you "take dictation" from children, write down the words they say exactly as they speak them. This shows them that what they say is important. It also encourages greater interest in reading and writing because these are their words. Respond to children's expressions of feeling with interest and openness rather than judging what they say, scolding, or showing other negative emotions. This conveys the message that their emotions matter and that it is fine to talk about them, both of which are essential building blocks in their learning to get along well with others.

